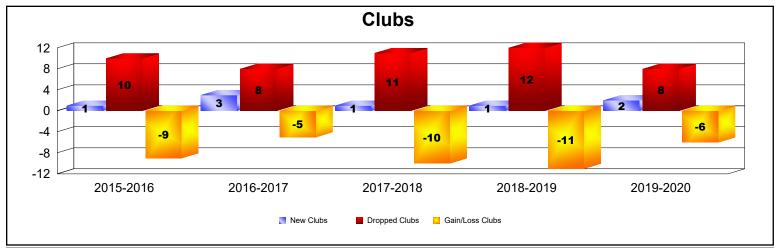
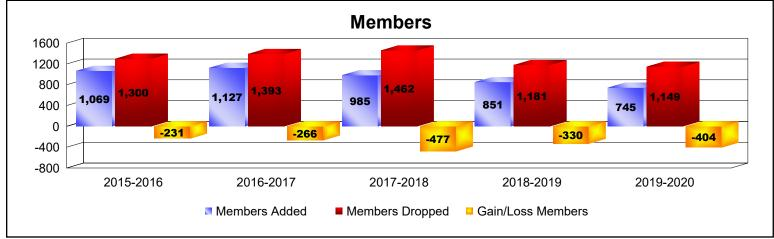
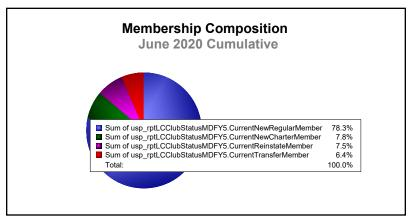
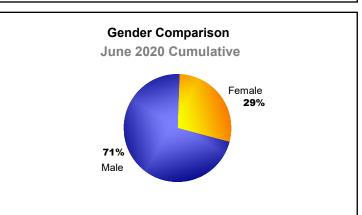
## **Multiple District 13**

Year	New Clubs	Dropped Clubs	Gain/ Loss Clubs	New Members	Charter Members	Reinstate Members	Transfer Members	Total Member Added	Total Members Dropped	Gain/ Loss Members
2015-2016	1	10	-9	917	28	66	58	1,069	1,300	-231
2016-2017	3	8	-5	964	90	35	38	1,127	1,393	-266
2017-2018	1	11	-10	836	37	36	76	985	1,462	-477
2018-2019	1	12	-11	731	38	48	34	851	1,181	-330
2019-2020	2	8	-6	583	58	56	48	745	1,149	-404
Average	2	10	-8	806	50	48	51	955	1,297	-342









MBR0065 Page 1 of 1 9/9/2020 2:55:58AM